

## **ARCHITECTURAL REVIEW BOARD**

### January 18, 2022 Regular Meeting 6:00PM

**City Hall Council Chambers** 

519 N. Goose Creek Blvd Goose Creek, SC 29445



### **TO**: MEMBERS OF THE PLANNING COMMISSION

**FROM**: LILI ORTIZ-LUDLUM, ADMINISTRATIVE ASSISTANT

**DATE**: JANUARY 14, 2021

### **SUBJECT:** NOTIFICATION OF ARCHITECTURAL REVIEW BOARD

This is to remind everyone that the next meeting of the ARB is scheduled for Tuesday, January 18, 2022, at 6:00 p.m. This meeting will take place at City Hall in Council Chambers.

Should you have any questions or comments prior to Tuesday's meeting, please do not hesitate to contact the Planning Department at 843-797-6220 or via e-mail at planningzoning@cityofgoosecreek.com.



## MINUTES

### MINUTES CITY OF GOOSE CREEK ARCHITECTURAL REVIEW BOARD MEETING MONDAY, DECEMBER 20, 2021, 6:00 P.M. MARGUERITE H. BROWN MUNICIPAL CENTER 519 N. GOOSE CREEK BOULEVARD

### I. CALL TO ORDER, PLEDGE OF ALLEGIANCE AND ROLL CALL

Chairperson Dresel called the meeting to order at 6:00 p.m. and initiated the Pledge of Allegiance. Mrs. Moneer initiated roll call.

Present:	Ricky Dresel, Jen Wise, David Cantrill, Jordan Pace, Mary Kay Soto,
	Teri Victor

- Absent: Sharon Clopton
- **Staff Present:** Planning and Zoning Technician Brenda Moneer

### II. <u>APPROVAL OF MINUTES – NOVEMBER 15, 2021</u>

Motion:	A motion was made to accept the minutes as submitted. <b>Moved by</b>
	Board Member Cantrill, <b>Seconded by</b> Board Member Wise.

**Discussion:** None.

**Vote**: All voted in favor (6-0). Motion carried.

### III. MINOR APPLICATIONS - NEW BUSINESS

### A. 2021-106 PT: SUBWAY: 128 ST. JAMES AVE - EXTERIOR PAINT

The applicant is proposing to repaint the building per corporate guidelines. The proposed colors are Natural Tan, Functional Gray and Benjamin Moore Yellow/Green.

Motion:	A motion was made to approve the application as submitted. <b>Moved by</b> Board Member Soto, <b>Seconded by</b> Board Member Victor.
Discussion:	The board stated their opposition regarding painting brick. They also shared their concerns regarding painting the building white pertaining to maintenance.
Vote:	Chairperson Dresel, Board Member Pace, Board Member Soto and Board Member Victor voted in favor. Board Member Wise and Board Member Cantrill opposed. Motion carried (4-2).

### B. 2021-108 SIG: VERSATIL MODA JEWELRY: 221 RED BANK RD, SUITE 11 – SIGNAGE

The applicant was not present. The board revisited this agenda item later in the meeting.

### C. 2021-109 SIG: DOLLAR TREE: 214 ST. JAMES AVE, SUITE 130 - SIGNAGE

The applicant presented the application. She presented color samples in Dollar Tree trademark colors (White, Black, Vivid Green and Kelly Green). The applicant is requesting two signs; one is an internally illuminated LED channel letter sign located on the façade, and a panel replacement on the multi-tenant monument sign. The board requested all the paint on the façade be touched up before the new sign is installed. It was stated that if Dollar Tree wants to change the paint color of the façade it will have to be a separate application.

- Motion: A motion was made to approve the sign application as submitted contingent on painting the façade to match the existing paint. If Dollar Tree wants to change the color of the façade, a separate application be submitted for approval. Moved by Board Member Cantrill, Seconded by Board Member Wise.
   Discussion: None.
- **Vote**: All in favor. Motion carried (6-0).

The board revisited **VERSATIL MODA JEWELRY**. The board inquired of staff if there was a reason the applicant was not in attendance. Mrs. Moneer stated they did not show.

- Motion:A motion was made to table the application until the applicant is<br/>able to present their proposal. Moved by Board Member Wise,<br/>Seconded by Board Member Victor.
- **Discussion:** None.
- **Vote**: All in favor. Motion carried (6-0).

### IV. CLOSING REMARKS AND ADJOURNMENT

Board Member Wise inquired what will happen to the shopping centers with monument signs that have multi-tenant panels once the new sign ordinance is passed. Mrs. Moneer stated they will be notified and asked to work with City staff as of the latest draft version, nothing is set until City Council passes the new ordinance. Chairman Dresel congratulated Mrs. Moneer for being City Employee of the Year. Chairman Dresel stated this will be his last meeting with the ARB.

Motion:A motion was made to adjourn (6:22p.m.) Moved By: Board<br/>Member Wise, Seconded By: Board Member Cantrill.Discussion:There was none.Vote:All voted in favor (6-0). Motion carried.

Date\_\_\_\_\_

Ricky Dresel, Chairperson



## OLD BUSINESS: MINOR APPLICATIONS 2021-108 SIG VERSATIL MODA JEWLERY

Recvd. 12/01/2021 Entered 12/01/2021

OFFICE USE ONLY		
PERMIT #	044943	
AMOUNT DUE: 5 DATE PAID:	75.00 12/01/2021	

### CITY OF GOOSE CREEK SIGN PERMIT APPLICATION

PAID

Today's Date: 11/13/2021		Permit Fee: \$75.00
Business Owner Dalaria Amalia Nunan	Business Phone	678-808-0020
Name of Basiness Versatil Moda & Jewlery	Alternate Phone	
Street Address of Basiness Z20 Rod Bank RD, Goose	Creek , SC 29645 STE 11	
Landlord/Lessor Andrea Hobday Senior Property Mana	ger Landlord's Phone	404-460- 4511
Sign Company 17 Signs LLC	Sign Co. Phone	
Sign Co. Contact Barbara D Bordini Sign Co.	Address	
Cost of Sign(s) \$ Sign Ins	tallation Cost S	Total Cust \$
. How many signs are you applying for? 1	How many signs does this t	ousiness already have? 0
What kind of signs does this business already have?		Nome
<ol> <li>What type of business is applying for this sign permit         A. A stand alone business?         I Yes         B. A part of a shopping center?         Ves     </li> </ol>		ame:
What is the TMS number for this property?		
What is the front sethack of the business in feet? <u>N/A</u> A. For comer lots only, what is the front setback f		
What is the <u>width</u> of the business in feet? 20 A. For corner lots only, what is the width of the h	(The distance from wall to wa stiness for second street frontage	
What is the property's road frontage in feet? N/A.	(This only applies to shopping	centers erecting a freestanding sign)
<ul> <li>Please attach photos showing:         <ul> <li>A. The storefront in relation to adjacent businesses</li> <li>B. The specific location of proposed sign(s) on the</li> <li>C. The actual sign if it alrendy exists.</li> </ul> </li> <li>Please attach drawings of each proposed sign showing         <ul> <li>A. The completed sign as it will actually appear or</li> </ul> </li> </ul>	e property or building; and	OFFICE USE ONLY MAX. NO, OF ALLOWED SIGNS. MAX ALLOWED SIGN AREA:
<ul> <li>B All dimensions;</li> <li>C Where the colors will appear;</li> <li>D. The location on the property (on a plat) of prop</li> <li>E. The location on the building of proposed &amp; exit</li> </ul>	osed & existing freestanding sig	ns
2. Please attach swatches, samples, and/or paint chips of	all proposed colors to the app	lication.
3. Please complete the Sign Information Table located or	the following page.	
<ul> <li>You are required to attend the Architectural Review</li> <li>Please submit this application by the 1<sup>st</sup> Monday of</li> <li>The ARB meets on the 3<sup>st</sup> Monday of each month. (</li> </ul>	the month for consideration that	month by the ARB.
NOTE: Illuminated, exposed and non-exposed neon signs business, must be reviewed by the ARB. Such signs shall be signage, as authorized in Section 151.084 of the City Code sectors all withhe neuron taking. Near story enclosed in relative	<ul> <li>included as part of a business's</li> <li>A "non-exposed neon sign" shall</li> </ul>	s maximum allowable square footage of bui I be interpreted as a neon sign that does not

work must be in accordance with the City's Code of Ordinances and the National Electrical Code;

#### SIGN INFORMATION TABLE

<b>Required Information</b>	Sign 1	Sign 2	Sign 3
Materials: (metal, plastic, wood, etc.)	Fablicated aluminum with acrylic face		
Illumination: Esterior, interior or not lighted	Internal LED		
Type of Sign:	Channel Letter		
Height (reat)	1' & 8"		
Width (feet)	12'		
Area (square feet)	20 sq ft		
All colors used on sign	Black & White		
ls there a graphic (picture) on the sign? (Y/N) If yes, size of graphic	Logo is 20"H X 15"W		
Projection from building or cabinet width (thickness)	5.3 inches		
Number of styles of lettering	Two Fonts		
Height of letters (if channel letters)	20 inches		
If mounting individual letters, space between letters	NUA		
If mounting individual letters, space between words	N/A		
If window sign, size of window	N/A		
If changeable copy sign (reader board), number of lines	N/A		
If freestanding sign, distance between sign and street curb (ft)	N/A		
If freestanding sign, total height above grade (ft)	N/A		
If freestanding sign, landscaping materials to be planted at base of sign	N/A		

Review the attached Zoning Ordinances pertaining to sign regulations (Section 151.084). Be advised to examine them thoroughly so as to avoid violations (Section (51.999):

By signing below, you certify the above information that you provided to be true and correct.

Barbara	Þ	Bordini-iz signs LLC	
	Sh	gnature of Applicant	

11/13/2021

Date

OFFICE USE ONLY Remarks: Approval: Zoning Administrator Issued by: Date:





## NEW BUSINESS: MINOR APPLICATIONS 2022-002 SIG LAS AMERICAS SUPERMARKET



### SIGN PERMIT APPLICATION **CITY OF GOOSE CREEK**

OFFICE USE ONLY		12/28/2021
PERMIT #: 045064 AMOUNT DUE: \$	PERMIT FEE :	\$75.00

1.	Business Owner Joseph Darrell	Business Phon	843-834-6378 PAD
	Name of Business "Las Americas	" Supermarket Alternate Phon	e
	Street Address of Business 301 Red B	ank RdGoose Creek, South	Carolina
	Landlord/Lessor Serge Gauthier	Landlord's Phon	e
	Sign Company Rey Signs LLC	Sign Co. Phone	Sign Co. Email
		Sign Co. Address	
2.		Sign Installation Cost \$	Total Cost \$
3.	How many signs are you applying for? 1	-	
4.	What kind of signs does this business alr	eady have?	
5.	What type of business is applying for this	s sign permit:	
		Yes 💋 No 🗌 Yes 🔲 No 🗌 If yes, shopping c	enter name:
6.	What is the TMS number for this property What is the <u>front</u> setback of the business	<u>2441304021</u>	
7.	What is the <u>front</u> setback of the business A. For corner lots only, what is the from	s in feet? <u>na</u> (The distance fr ont setback for second street frontage	y. GIS om the front property line to the front of business) je infeet?
8.	What is the <u>width</u> of the business in feet A. For corner lots only, what is the wi	th of the business for second stree	(The distance from wall to wall) t frontage in feet?
9.	What is the property's road <u>frontage in</u> fe	eet? na (This only applies	to shopping centers erecting a freestanding sign)
10.	<ul><li>Please attach photos showing:</li><li>A. The storefront in relation to adjace</li><li>B. The specific location of proposed s</li><li>C. The actual sign if it already exists.</li></ul>		MAX. NO. OF ALLOWED SIGNS: 2 MAX ALLOWED SIGN AREA: 42sf
11.	Please attach drawings of each proposed A. The completed sign as it will actua		
	<ul> <li>A. The completed sign as it will actual</li> <li>B. All dimensions;</li> <li>C. Where the colors will appear;</li> </ul>	any appear on the building	*including wdo. signage as per section 151.084
	<ul> <li>D. The location on the property (on a E. The location on the building of pro</li> </ul>		
12.	Please attach swatches, samples, and/or		o the application.
13.	Please complete the Sign Information Ta	<u>ble</u> located on the following page.	

#### 14. You are required to attend the Architectural Review Board meeting in which your sign application is reviewed.

- •
- Please submit this application by the 1<sup>st</sup> Monday of the month for consideration that month by the ARB. The ARB meets on the 3<sup>rd</sup> Monday of each month. (Please see attached ARB schedule for application deadlines and • meetings.)

NOTE: Illuminated, exposed and non-exposed neon signs located on the interior of a business, which are visible from the exterior of the business, must be reviewed by the ARB. Such signs shall be included as part of a business's maximum allowable square footage of building signage, as authorized in Section 151.084 of the City Code. A "non-exposed neon sign" shall be interpreted as a neon sign that does not have externally visible neon tubing. Neon signs enclosed in plastic, glass and Plexiglas casings are considered "exposed neon signs." All electrical work must be in accordance with the City's Code of Ordinances and the National Electrical Code.

#### SIGN INFORMATION TABLE

Note: This application contains multiple pages

Required Information	Sign 1	Sign 2	Sign 3
Materials: (metal, plastic, wood, etc.)	see attacment FOR PR	OJECT DETAILS	
Illumination: Exterior, interior or not lighted			
Type of Sign:			
Height (FEET)			
Width (feet)			
Area (square feet)			
All colors used on sign			
Is there a graphic (picture) on the sign? (Y/N) If yes, size of graphic	YES		
Projection from building or cabinet width (thickness)			
Number of styles of lettering			
Height of letters (if channel letters)			
If mounting individual letters, space between letters			
If mounting individual letters, space between words			
If window sign, size of window			
If changeable copy sign (reader board), number of lines			
If freestanding sign, distance between sign and street curb (ft)			
If freestanding sign, total height above grade (ft)			
If freestanding sign, landscaping materials to be planted at base of sign			

Review the attached Zoning Ordinances pertaining to sign regulations (Section 151.084). Be advised to examine them thoroughly so as to avoid violations (Section 151.999)

By signing below, you certify the above information that you provided to be true and correct.

Rey Signs

12-10-2021

Signature of Applicant

Date

٥	FFICE USE ONLY	
Remarks:		
Approval: Zoning Administrator	Issued by:	Date:

### Current

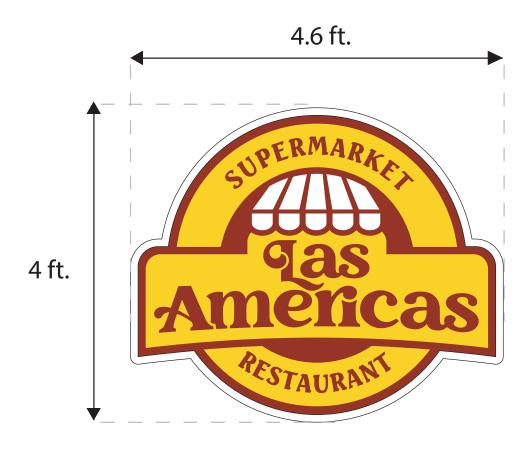


### Proposal: Signs. Door. Windows




### Signs measures (2)

Sign: 4.6 ft X 4 ft. Printed on 3mm. Aluminum foil No light



### Front Window Measuremen






Window Decal "Welcom

Window Decal - 1ft. x 5 ft. Color: White Vinyl Glass Front

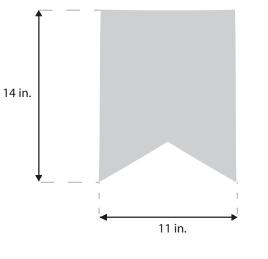




Window Decal - 8.85. x 7.5 ft. Color: "Frosted" Glass Front



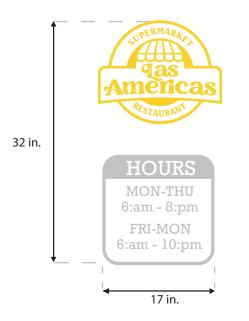
#### Flags (11) Flags (11) Flags T4in. x 11in. Color: full color printed Glass Front



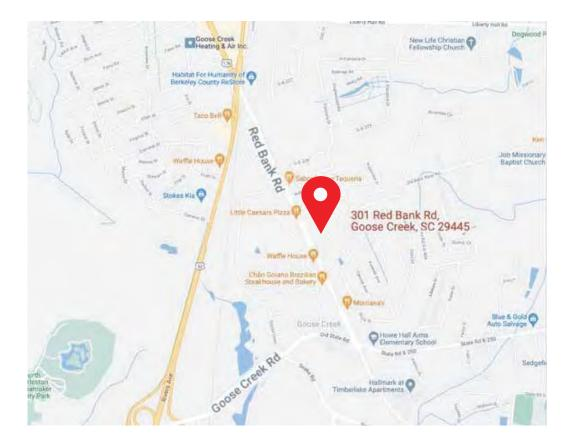


Logos-hours on the doors (

Logos 32in. x 17in. Color: White and Yellow Vinyl Doors



### Location



"Las Americas" Supermarket 301 Red Bank Rd Goose Creek, South Carolina

Owner Name: Cell Phone: E-Mail:





## NEW BUSINESS: MINOR APPLICATIONS 2022-002 SIG CLASSIC COLLISION

PAID

045085

01/03/2022

75.00

PERMIT #: AMOUNT DUE: \$ DATE PAID:

CITY OF GOOSE CREEK SIGN PERMIT APPLICATION

Today's Date: 12/6/21	Permit Fee: \$75.00
. Business Owner (1055) Collision Business Phone	C
Name of Business Classic Collision Alternate Phone	
Street Address of Business 405 N. Goose (Teek B)vd	
Landlord/Lessor Landlord's Phone_	· · · · · · · · · · · · · · · · · · ·
Sign Company (acoleNA Sign Co. Sign Co. Phone_	
Sign Co. Contact	
. Cost of Sign(s) \$Sign Installation Cost \$	Total Cost \$
. How many signs are you applying for? How many signs does this l	business already have?
. What kind of signs does this business already have? WALL MOUNT (Repla	None
What type of business is applying for this sign permit:	
A. A stand alone business? Yes No	
B. A part of a shopping center?  Yes No If yes, shopping center n	ame:
What is the TMS number for this property? $\frac{243}{04}$ $\frac{04}{00}$ $\frac{020}{020}$	2
. What is the <u>front</u> setback of the business in feet? $\frac{85}{100}$ (The distance from the from	at property line to the front of business)
A. For corner lots only, what is the front setback for second street frontage in feet?	
. What is the <u>width</u> of the business in feet? <u>50</u> (The distance from wall to wa	
A. For corner lots only, what is the width of the business for second street frontage	e in feet?
What is the property's road <u>frontage</u> in feet? $150^{\circ}$ (This only applies to shopping	centers erecting a freestanding sign)
0. Please attach photos showing:	
A. The storefront in relation to adjacent businesses;	OFFICE USE ONLY
B. The specific location of proposed sign(s) on the property or building; and	
C. The actual sign if it already exists.	MAX. NO. OF ALLOWED SIGNS:
1. Please attach drawings of each proposed sign showing (drawn to scale) :	MAX ALLOWED SIGN AREA: 85sf
A. The completed sign as it will actually appear on the building	70sf
B. All dimensions;	
<ul><li>C. Where the colors will appear;</li><li>D. The location on the property (on a plat) of proposed &amp; existing freestanding sig</li></ul>	application meets
E. The location on the building of proposed & existing building signs	ns ordinance 151.084
2. Please attach swatches, samples, and/or paint chips of all proposed colors to the appl	lication.
3. Please complete the Sign Information Table located on the following page.	
4. You are required to attend the Architectural Review Board meeting in which your s	ign application is reviewed.
• Please submit this application by the 1 <sup>st</sup> Monday of the month for consideration that	month by the ARB.
• The ARB meets on the 3 <sup>rd</sup> Monday of each month. (Please see attached ARB schedu	le for application deadlines and meetings.)

**NOTE:** Illuminated, exposed and non-exposed neon signs located on the interior of a business, which are visible from the exterior of the business, must be reviewed by the ARB. Such signs shall be included as part of a business's maximum allowable square footage of building signage, as authorized in Section 151.084 of the City Code. A "non-exposed neon sign" shall be interpreted as a neon sign that does not have externally visible neon tubing. Neon signs enclosed in plastic, glass and Plexiglas casings are considered "exposed neon signs." All electrical work must be in accordance with the City's Code of Ordinances and the National Electrical Code.

Note: This application contains multiple pages

### SIGN INFORMATION TABLE

<b>Required Information</b>	Sign 1	Sign 2	Sign 3
Materials: (metal, plastic, wood, etc.)	Aluminum Lemperte	Aluminum Composite	
Illumination: Exterior, interior or not lighted	Not Lightid	Not Lighted	
Type of Sign:	WALL MOUNT	WALL MOUNT	
Height (FEET)	2'3"	2'6"	
Width (feet)	18'	20`	
Area (square feet)	40.5 solft	50 5014	
All colors used on sign	Black White Groy	Black White Gray	
Is there a graphic (picture) on the sign? (Y/N) If yes, size of graphic	NO	NO	
Projection from building or cabinet width (thickness)	3mm	3mm	
Number of styles of lettering	One	One	
Height of letters (if channel letters)	NIA	NIA	
If mounting individual letters, space between letters	NA	NIA	
If mounting individual letters, space between words	Alu	NIA	
If window sign, size of window	NA	NA	E T
If changeable copy sign (reader board), number of lines	NIA	NA	2
If freestanding sign, distance between sign and street curb (ft)	N/A	NA	2 2
If freestanding sign, total height above grade (ft)	NA	NX	<u>_</u>
If freestanding sign, landscaping materials to be planted at base of sign	N/A	wla	

Review the attached Zoning Ordinances pertaining to sign regulations (Section 151.084). Be advised to examine them thoroughly so as to avoid violations (Section 151.999):

By signing below, you certify the above information that you provided to be true and correct.

Signature of Applicant

Remarks:

OFFICE USE ONLY

Approval: Zoning Administrator


Issued by:

Date:



# CLASSIC COLLISION

### 405 N Goose Creek Blvd. Goose Creek, SC 29445



SITE PLAN

Client:

Classic Collision

Location

405 N Goose Creek Blvd Goose Creek, SC 29445



107 St. James Ave Ste A2 Goose Creek, SC 29445 843-779-7446 carolinasignco.com

Pro	oje	c†	
Upd	lat	es	

🛕 n/a
🛕 n/a
🛕 n/a
<u>∕a</u> n∕a
<u>/a</u> n/a
<u>/a</u> n/a
🛕 n/a
🤌 n/a
<u>h</u> n/a
Project Manager:
Hugh Welch
E-Mail:
hugh@carolinasignco.com
Approval Signatures
N.
X
Client
X
Landlord
Customer is responsible for
providing a dedicated electrical
circuit within six feet of each sign
location and any desired
electrical timing devices.
This original unpublished drawing is
submitted solely for the project being planned. It is not to be copied or shown
to persons outside of your organization without express written authorization
from CAROLINA SIGN COMPANY.
All specified details on these drawings
are subject to change due to the
availability of materials and/or changes in the method of fabrication.
CAROLINA SIGN COMPANY will do
their best to maintain the design intent of these drawings at all times. If the
owner or owners' representative

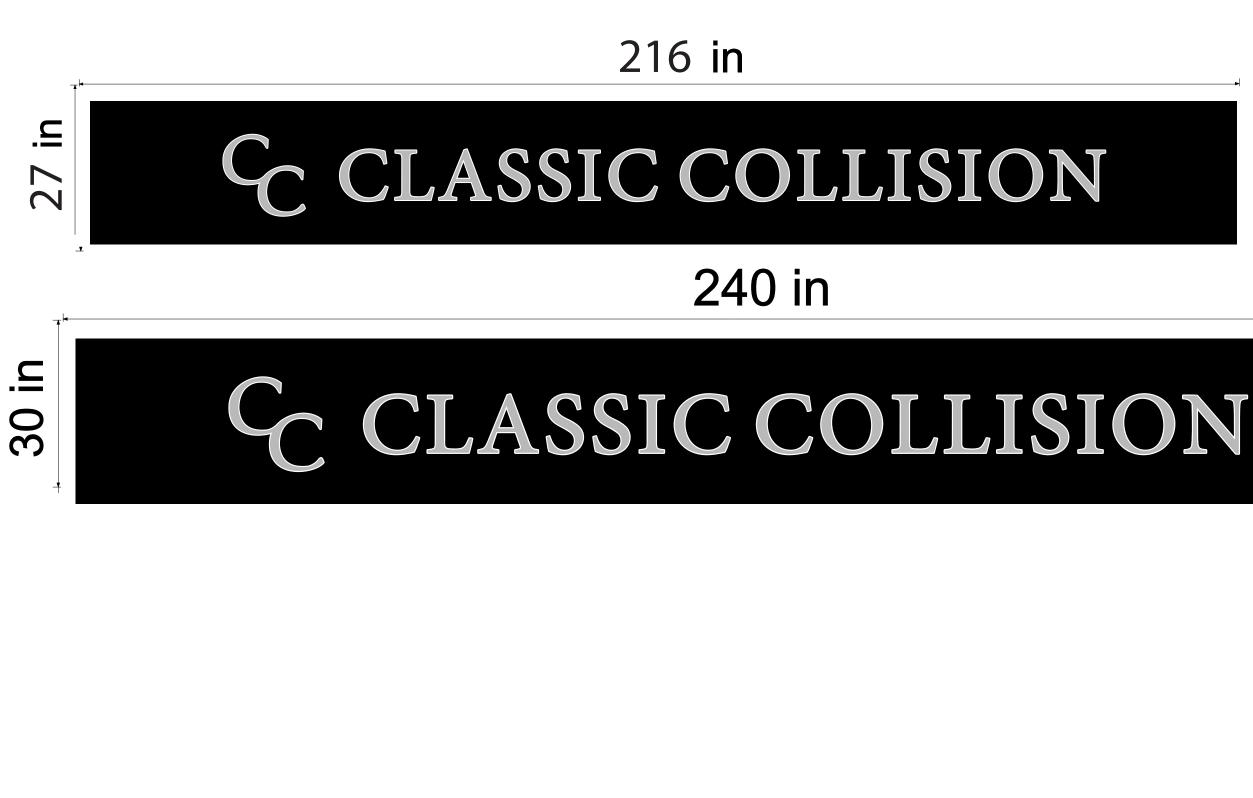
wishes to receive detail drawings on al changes during the fabrication process, CAROLINA SIGN COMPANY must be advised in writing prior to the start of fabrication.

Sheet Title Site



Page Number

**1** of 3



Fabricate & Install Aluminum Composite Panels with Print VinvI/UV Laminate 1st Surface

#### Client:

Classic Collision

405 N Goose Creek Blvd Goose Creek, SC 29445

### CAROLINA S | G N **C**⁰ 779.SIGN

107 St. James Ave Ste A2 Goose Creek, SC 29445 843-779-7446 carolinasignco.com

### Project Updates n/a n/a n/a n/a n/a n/a n/a n/a 🛆 n/a Project Mana Hugh Welch E-Mail: hugh@carolinasignco.com Approval Signatures

Client

### Landlord

circuit within six feet of each sig ocation and any desired

Sheet T Site

Page Number

2 of 3

### CURRENT

### PROPOSED







Client:

Classic Collision

Location:

405 N Goose Creek Blvd Goose Creek, SC 29445



107 St. James Ave Ste A2 Goose Creek, SC 29445 843-779-7446 carolinasignco.com

#### Project Updates



submitted solely for the project being planned. It is not to be copied or shown to persons outside of your organization trom CAROLINA SIGN COMPANY. All specified details on these drawings are subject to change due to the availability of materials and/or changes in the method of fabrication. CAROLINA SIGN COMPANY will do their best to maintain the design intent of these drawings at all times. If the owner or owners' representative wishes to receive detail drawings on all changes during the fabrication process, CAROLINA SIGN COMPANY must be advised in writing prior to the start of fabrication.

Sheet Title Site

Page Number

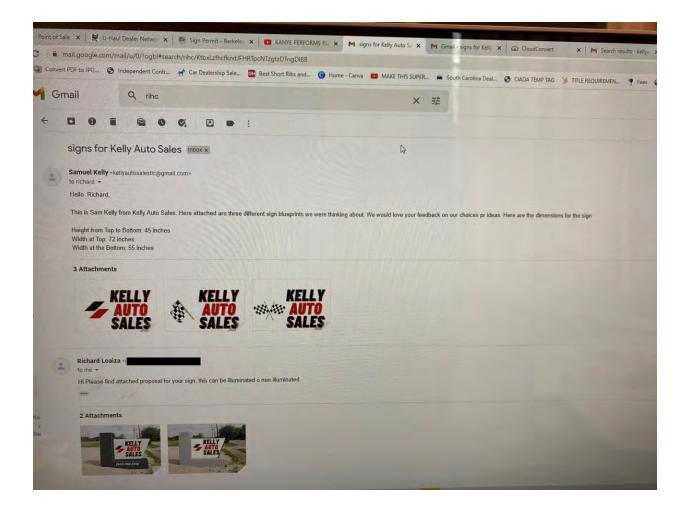
**3** of 3



## NEW BUSINESS: MINOR APPLICATIONS 2022-003 SIG KELLY AUTO SALES

	T ISSUE UNTIL PUBLICITY PAYS FOR BL ED RICHARD AGAIN 12.28.2021	OFFICE USE ONLY PERMIT # 045060
er Sar	nuel w/ Kelly Auto stated sign is already installed	AMOUNT DUE: \$ 75.00 DATE PAID: 12/28/2021
	, CVTY OF GOOSE CREEK SIGN PERMIT APP.	12/20/2021
	Today's Date: 12/2 /202	PAID
1.	Business Owner Business Phone	
	Name of Business Kelly Hoto Jalle (Alternate Phone_	
	Street Address of Business 116 Red Son / Red-	
	Landlord/Lessor_ )essica Marraghin Landlord's Phone_	
	Sign Company Jub/Cfy Sign S Sign Co. Phone.	
	Sign Co. Contact Kichard Sign Co. Address	
2.	Cost of Sign(s) \$Sign Installation Cost \$	Total Cost \$
3.	How many signs are you applying for? How many signs does this b	usiness already have?
4.	What kind of signs does this business already have? <u>Free Hardling</u>	1901um INone
5.	What type of business is applying for this signyfermit:	me:
6.	What is the TMS number for this property? <u>244-090-/0-30</u>	
7.	What is the <u>front</u> setback of the business in feet? (The distance from the front A. For corner lots only, what is the front setback for second street frontage in feet?	t property line to the front of business)
8.	What is the <u>width</u> of the business in feet? (The distance from wall to wal A. For corner lots only, what is the width of the business for second street frontage	II) in feet?
9.	What is the property's road frontage in feet? (This only applies to shopping of	centers erecting a freestanding sign)
10.	Please attach photos showing: A. The storefront in relation to adjacent businesses;	OFFICE USE ONLY
	<ul> <li>B. The specific location of proposed sign(s) on the property or building; and</li> <li>C. The actual sign if it already exists.</li> </ul>	MAX. NO. OF ALLOWED SIGNS:
11.	Please attach drawings of each proposed sign showing (drawn to scale) : A. The completed sign as it will actually appear on the building	MAX ALLOWED SIGN AREA: $50sf$
	B. All dimensions;	fragstanding
	C. Where the colors will appear; D. The location on the property (on a plat) of proposed & existing freestanding sign E. The location on the building of proposed & existing building signs	
	E. The location on the building of proposed ac existing outnang against Please attach swatches, samples, and/or paint chips of all proposed colors to the appli	Sign only
12.	Please complete the <u>Sign Information Table</u> located on the following page.	
13.	You are required to attend the Architectural Review Board meeting in which your sig * Please submit this application by the 1 <sup>st</sup> Monday of the month for consideration that n • The ARB meets on the 3 <sup>st</sup> Monday of each month. (Please see attached ARB schedul	gn application is reviewed. nonth by the ARB. e for application deadlines and meetings.)
		and the second
	VTE: Illuminated, exposed and non-exposed neon signs located on the interior of a busis siness, must be reviewed by the ARB. Such signs shall be included as part of a business's nage, as authorized in Section 151.084 of the City Code. A "non-exposed neon sign" shall ernally visible neon tubing. Neon signs enclosed in plastic, glass and Plexiglas casings are it must be in accordance with the City's Code of Ordinances and the National Electrical Coor- ter must be in accordance.	be interpreted as a neon sign that does not have considered "exposed neon signs." All electrical
	the must be in accordance with the City's code of ordinant	Note: This application contains multiple pages
	1.4 1100	

<b>Required Information</b>	Sign 1	Sign 2	Sign 3
Materials: (metal, plastic, wood, etc.)	Plastic		
lumination: Exterior, interior or not ghted	Not lichde	/	
ype of Sign:	Free Starding /	in fad	
leight (FEET)	15 . 10	oungeon	
Vidth (feet)	74		
Area (square feet)	CI Inches		
All colors used on sign	RL. K. D. J. III	to	
s there a graphic (picture) on the	STACK, ICE AL, WHI	fl	
sign? (Y/N) If yes, size of graphic Projection from building or	VES ZXC		
cabinet width (thickness) Number of styles of lettering			
Height of letters (if channel letters)	/		
If mounting individual letters, space between letters	Yes		
If mounting individual letters, space between words	5		
If window sign, size of window			
If changeable copy sign (reader board), number of lines	(1)		
If freestanding sign, distance between sign and street.curb (ft)	1(4)		
If freestanding sign, total height above grade (ft)	- (1)		
If freestanding sign, landscaping	11:6		
materials to be planted at base of sign	Rocks		
Review the attached Zoning Ordinances pertaining t (Section 151.999): By signing below, you certify the above inform Signature of Applicant	nation that you provided to be tru		ehly so as to avoid violations
emarks:	OFFICE USE ONLY		





## NEW BUSINESS: MINOR APPLICATIONS 2022-006 SIG FLOORING FACTORY

RECVD. 1/10/2022 Enteren	ed 1/10/2022		OFFICE USE ONLY
Danra	P	MD	PERMIT #: 045123 AMOUNT DUE: \$ 75.00 DATE PAID: 1/10/2022
CREEK (	CITY OF GOOSE CREEK SIGN PERMIT AP	PLICATION	
	ITT OF GOOSE CREEK SIGN TERMIT AT	THEATION	
Today's Date: DEC 13/2	1	Perm	nit Fee: \$75.00
1. Business Owner KUIA	Souca Business Phone	_	
Name of Business Flooking	g Fritoey Alternate Phone	and the second	
Street Address of Business	14 ST JAMES AVE		
Landlord/Lessor	Landlord's Phone		
Sign Company JHD DOME	2. Selvice UC Sign Co. Phone		
Sign Co. Contact HERBER	Sign Co. Address		CEECE USL ONLY
2. Cost of Sign(s) \$	Sign Installation Cost \$	Total Cost \$	
3. How many signs are you applyi	ing for? How many signs does this	business already hav	ve? 00
4. What kind of signs does this bu	isiness already have? CHAPINE LETION	CHATION .	None
5. What type of business is applyi			
B. A part of a shopping ce		name: SHANN	ON PARK
6. What is the TMS number for th	his property?	_	
7. What is the front setback of the	business in feet? (The distance from the f	nt property line to the	front of business)
8. What is the <u>width</u> of the busine A. For corner lots only, wh	ss in feet? <u>35</u> (The distance from wall to wa hat is the width of the business for second street frontage	all) e in feet?	
9. What is the property's road fro	Intage in feet? (This only applies to shopping	centers erecting a fre	estanding sign)
10. Please attach photos showing:			
B. The specific location of	on to adjacent businesses; f proposed sign(s) on the property or building; and		FICE USE ONLY
C. The actual sign if it alre	ady exists	MAX. NO. OF	ALLOWED SIGNS: 3
	proposed sign showing (drawn to scale) : it will actually appear on the building	MAX ALLOW	ED SIGN AREA: _37.5sf
B. All dimensions;	es les dur sils plermits	and the state	
D. The location on the prop	perty (on a plat) of proposed & existing freestanding sign		ince per section 151.084
E. The location on the buil	ding of proposed & existing building signs		
12. Please attach swatches, samples	, and/or paint chips of all proposed colors to the appl	lication.	control her in text
13. Please complete the Sign Inform	nation Table located on the following page." with feet"		
14. You are required to attend the A	Architectural Review Board meeting in which your si	ign application is re-	viewed.
<ul> <li>Please submit this application</li> <li>The ARB meets on the 3<sup>rd</sup> M</li> </ul>	n by the 1 <sup>st</sup> Monday of the month for consideration that is onday of each month. (Please see attached ARB schedul	month by the ARB. le for application dea	dlines and meetings.)
business, must be reviewed by the AR signage, as authorized in Section 151.0 externally visible neon tubing. Neon s	on-exposed neon signs located on the interior of a busi B. Such signs shall be included as part of a business's 084 of the City Code. A "non-exposed neon sign" shall igns enclosed in plastic, glass and Plexiglas casings are ity's Code of Ordinances and the National Electrical Co	s maximum allowable l be interpreted as a r considered "exposed bde.	e square footage of building

		The second se		ALL DUTIES OF BUILDING	

Note: This application contains multiple pages

- the set of the best of the bar a
  - a second se
  - The lift had a million para ser en hiden alim at

### SIGN INFORMATION TABLE

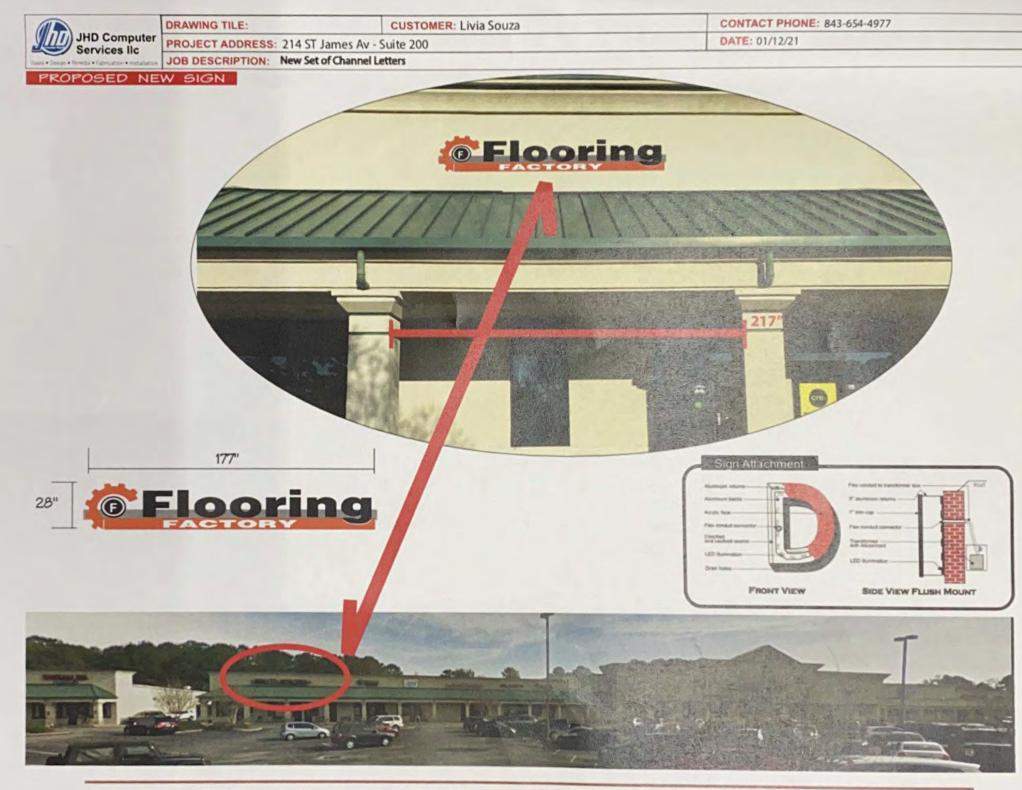
<b>Required Information</b>	Sign 1	Sign 2	Sign 3
Materials: (metal, plastic, wood, etc.)	METAL		
Illumination: Exterior, interior or not lighted	LED	Assessed	
Type of Sign:	RALE WAY MOUNTED		
Height (FEET)	2.3'		
Width (feet)	14.75		1. S. 2. 3. 2. 3
Area (square feet)	33.93	N FABLE	
All colors used on sign	ORANGE MO BLACK	C(1),01,0	4.949
Is there a graphic (picture) on the sign? (Y/N) If yes, size of graphic	Nig 1 1	Sign 2	Sign 3
Projection from building or cabinet width (thickness)	5"		
Number of styles of lettering			
Height of letters (if channel letters)	28"		
If mounting individual letters, space between letters	Ą		
If mounting individual letters, space between words	4		
If window sign, size of window	N		
If changeable copy sign (reader board), number of lines	N		
If freestanding sign, distance between sign and street curb (ft)	2		
f freestanding sign, total height above grade (ft)	N		
If freestanding sign, landscaping naterials to be planted at base of	Ν		
igniber of styles of lettering			
eview the attached Zoning Ordinances pertaining to Section 151,999):	o sign regulations (Section 151.084). 1	Be advised to examine them thoroug	hly so as to avoid violations
By signing below, you certify the above inform	nation that you provided to be true	and correct.	24
Signature of Applicant		D	ate
freedomling right distance	OFFICE USE ONLY		

Issued by:

Date:

S. EH

Approval: Zoning Administrator



JHD Computer Services IIc - 1218 Red Bank Rd, Goose Creek, SC 29445

(843) 654-4977

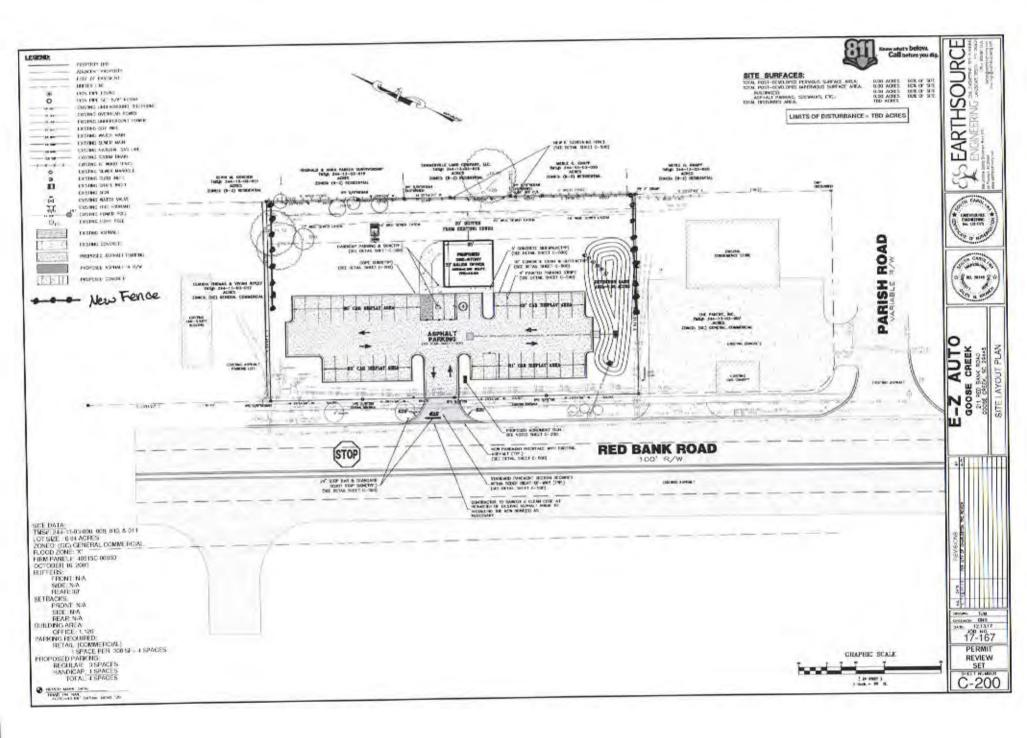


## NEW BUSINESS: MINOR APPLICATIONS 2022-004 EMOD EZ AUTO



Property Address	209 Red Bank Rd	TMS No .: 244-13-03-008
Review request:	For:	Preliminary meeting date requested: 1–17–21
Greliminary	New Construction Alterations / Add	illions Appeal Decision of Architectural Review Board
] Final	ColorChange Demolition Othe	Fence
roperty Owner: AS	shiley E. Blauser-Silva	Daytime phone:
applicant: E-Z	tuto of Goose Creek	Daytime phone:
RB Meeting Represen	tative:	contact information: Ashley E. Blauser-S
Applicant's mailing add	dress:	
City:		State: 4 Zip:
Applicant's e-mail add	ress:	a t Barea
Applicant's relationship	: Downer Design Professional	Contractor Real Estate Agen1/Broker Other
Materials/Co	olors Used: (specific color(s)/manufacture #'s list (Example: Building Materials, Exterio 6 Natural Wood Plan	r Colors, Landscaping, Lighting)
Materials/Co	(Example: Building Materials, Exterio	r Colors, Landscaping, Lighting)
	(Example: Building Materials, Exterio 6 Natural Wood Plan Scope of Work: (please give	e a detailed description)
	(Example: Building Materials, Exterio	e a detailed description)
Contin	(Example: Building Materials, Exterio 6 Natural Wood Plan Scope of Work: (please give nue Privacy Ferrce Constr	e a detailed description) uction as noted on plat.
Contin	(Example: Building Materials, Exterio 6 Natural Wood Plan Scope of Work: (please give nue Privacy Ferrce Constr	e a detailed description) uction as noted on plat.

Print name legibly: \_



# FENCING AT REAR PROPERTY LINE ~ E Z AUTO ~ 211 RED BANK ROAD

# FENCING AT REAR PROPERTY LINE ~ E Z AUTO ~ 211 RED BANK ROAD



# FENCING AT REAR PROPERTY LINE ~ E Z AUTO ~ 211 RED BANK ROAD





# NEW BUSINESS: MINOR APPLICATIONS 2022-005 SIG MITSUBISHI

• 、		
sign)		

OFFICE USE ONLY PERMIT #: AMOUNT DUE: \$ DATE PAID:

# **CITY OF GOOSE CREEK SIGN PERMIT APPLICATION**

	Today's Date: 01/07/2022		Permit Fee: \$75.00							
1.	Business Owner Matt McBrayer	<b>Business Phone</b>	13							
	Name of Business Mitsubishi	Alternate Phone								
	Street Address of Business 208 South Goose Creek Blvd.	Goose Creek SC	29445							
	Landlord/Lessor Matt McBrayer Landlord's Phone									
	Sign Company Palmetto State Sign Installation	_Sign Co. Phone								
	Sign Co. Contact Maria Whack Sign Co. Address									
2.	Cost of Sign(s) \$Sign Installation Cost	st \$	Total Cost \$							
3.	How many signs are you applying for? <u>4</u> How ma	ny signs does this busin	ess already have?							
4.	What kind of signs does this business already have? <u>n/a</u>		None							
5.	What type of business is applying for this sign permit:         A. A stand alone business?       ✓ Yes         B. A part of a shopping center?       Yes         Yes       No         If yes	s, shopping center name:								
6.	What is the TMS number for this property? <u>243</u> - <u>16</u> -	01048_								
7.	What is the front setback of the business in feet? 103.56       (The di A. For corner lots only, what is the front setback for second stress of the setback fo									
8.	What is the width of the business in feet?68 (The distance of the business for set of	ance from wall to wall) econd street frontage in fo	eet? <u>82.22_</u>							
9.	What is the property's road <u>frontage</u> in feet? <u>176.7</u> 8 (This only	applies to shopping cent	ers erecting a freestanding sign)							
10.	<ul><li>Please attach photos showing:</li><li>A. The storefront in relation to adjacent businesses;</li><li>B. The specific location of proposed sign(s) on the property or C. The actual sign if it already exists.</li></ul>	building; and	OFFICE USE ONLY MAX. NO. OF ALLOWED SIGNS: 4 wall 1 monumnt							
11.	<ul> <li>Please attach drawings of each proposed sign showing (drawn to so A. The completed sign as it will actually appear on the building B. All dimensions;</li> <li>C. Where the colors will appear;</li> <li>D. The location on the property (on a plat) of proposed &amp; exist E. The location on the building of proposed &amp; existing building</li> </ul>	g ing freestanding signs	MAX ALLOWED SIGN AREA: wall= 102sf @ frnt./82sf @ side monument = 50sf sign face							
12.	Please attach swatches, samples, and/or paint chips of all propose	d colors to the applicati	on.							
13.	Please complete the Sign Information Table located on the follow	ing page.								
14.	<ul> <li>You are required to attend the Architectural Review Board meeti</li> <li>Please submit this application by the 1<sup>st</sup> Monday of the month fo</li> <li>The ARB meets on the 3<sup>rd</sup> Monday of each month. (Please see at</li> </ul>	r consideration that mon	th by the ARB.							

NOTE: Illuminated, exposed and non-exposed neon signs located on the interior of a business, which are visible from the exterior of the business, must be reviewed by the ARB. Such signs shall be included as part of a business's maximum allowable square footage of building signage, as authorized in Section 151.084 of the City Code. A "non-exposed neon sign" shall be interpreted as a neon sign that does not have externally visible neon tubing. Neon signs enclosed in plastic, glass and Plexiglas casings are considered "exposed neon signs." All electrical work must be in accordance with the City's Code of Ordinances and the National Electrical Code.

# SIGN INFORMATION TABLE

<b>Required Information</b>	Sign 1 S1	Sign 2	Sign 3
Materials: (metal, plastic, wood, etc.)	AMC	AMC- Channel Letters	AMC / PANEL SYSTEM
Illumination: Exterior, interior or not lighted	Interior	Interior	Not lighted
Type of Sign:	Monument	Wall	Entrance Gate-
Height (FEET)	10' .25"	4'	8' 8"
Width (feet)	4'9 1/8"	37' 8"	11' 1.5"
Area (square feet)	50	151	48
All colors used on sign	Black, Red , White	Black, Red , White	Black, Red
Is there a graphic (picture) on the sign? (Y/N) If yes, size of graphic	Y- 2' 4 5/8" X 3' 6.75"		Ν
Projection from building or cabinet width (thickness)	N/A	0	N/A
Number of styles of lettering	1	1	0
Height of letters (if channel letters)	N/A	4	N/A
If mounting individual letters, space between letters	N/A	N/A	N/A
If mounting individual letters, space between words	N/A	N/A	N/A
If window sign, size of window If changeable copy sign (reader	N/A	N/A	N/A
board), number of lines	N/A	N/A	N/A
If freestanding sign, distance between sign and street curb (ft)	33'	N/A	N/A
If freestanding sign, total height above grade (ft)	10' .25"	N/A	N/A
If freestanding sign, landscaping materials to be planted at base of sign	Grass	N/A	N/A

Review the attached Zoning Ordinances pertaining to sign regulations (Section 151.084). Be advised to examine them thoroughly so as to avoid violations (Section 151.999):

By signing below, you certify the above information that you provided to be true and correct.


Maria Whack

01/07/2022

Date

Signature of Applicant

 **BRANDBOOK CHECKLIST** 



These drawings are not for construction. The information contained herein is intended to express design intent only. This original design is the sole property of Blair Companies. It cannot be reproduced, copied or exhibited, in whole or part, without first obtaining written consent from Blair Companies. **REVISIONS** 1/24/DESERPTEDONOUND SIGN & REMOVED SERVICE SIGN

SIGN

**CUSTOMER INITIALS** 

IMAGE ELEMENTS


5 11/18/21 REVISED PER 6 11/24/21

8 12/13/21 REVISED ACM

7 11/30/21

RELOCATED

REVISED GA





## VISUAL IDENTITY REQUIRED ELEMENTS











# Visual Identity Required Elements

Sign from a Distance Monolith or Cantilever Sign **Exterior Requirements** Fascia Cabinet of Aluminum Composite Material (ACM) Dynamic Slope Dealer Name Corporate Mark **Entrance Element** Paint Exterior Facility Interior Requirements Corporate Mark Back Panel Wall located in Showroom Paint Interior Facility Additional VI Requirements Wood Looking Tile - Reception and Customer Lounge Grey Tile -Showroom

# 

5107 Kissell Ave. Altoona, PA 16601

P: 814.949.8287

F: 814.949.8293

blairimage.com

# PROJECT INFORMATION

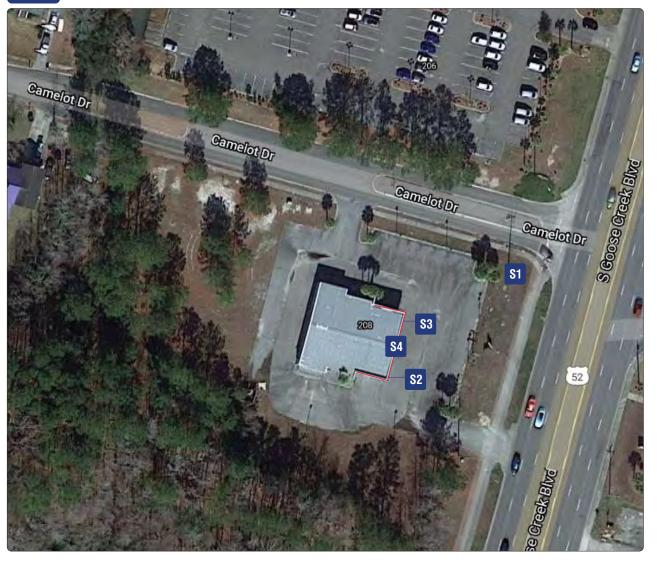


### REVISION

10/22/21 - REMOVED ENTRANCE GATE, ADDED INTERIOR SIGN 11/04/21 - ADDED ENTRANCE GATE, REMOVED HANGING SIGN, RELOCATED ACM 11/11/21 - REMOVED COLUMNS ADDED NOTES 11/15/21 - REUSED PER REQUEST 11/16/21 - REUSED PER REQUEST 11/24/21 - RELOCATED GROUND SIGN & REMOVED SERVICE SIGN 11/30/21 - RENUMBERED GATE 12/21/21 - RENUSED ACM NOTES & DIMENSIONS



## 



	SCHEDULE									
<b>S</b> 1	MONUMENT	1 REQ'D								
<b>S</b> 2	CORPORATE WORDMARK	1 REQ'D								
<b>S</b> 3	DEALER NAME LETTERS	1 REQ'D								
<b>S</b> 4	ENTRANCE GATE	1 REQ'D								

# 

5107 Kissell Ave. Altoona, PA 16601

P: 814.949.8287

F: 814.949.8293

blairimage.com

## PROJECT INFORMATION

CLIENT: Mitsubishi Motors
ADDRESS: 208 S. Goose Creek Boulevard Goose Creek, SC
M NUMBER: N/A
DATE: 10-16-21
RENDERED: CDL
FILE NAME: N/A
CATEGORY: APPROVAL

### REVISION

10/22/21 - REMOVED ENTRANCE GATE, ADDED INTERIOR SIGN 11/04/21 - ADDED ENTRANCE GATE, REMOVED HANGING SIGN, RELICATED ACM 11/11/21 - REMOVED COLUMNS ADDED NOTES 11/15/21 - REMOVED CALMS 11/15/21 - REVISED PER REQUEST 11/24/21 - RELICATED GROUND SIGN & REMOVED SERVICE SIGN 11/30/21 - RENUMBERED GATE 12/13/21 - REVISED ACM NOTES & DIMENSIONS





PROPOSED SIGNAGE M23-10

Primary electric by others (contractor req'd). Painting required by others.





EXISTING SIGNAGE TO BE REMOVED BY DEALER



5107 Kissell Ave. Altoona, PA 16601

P: 814.949.8287

F: 814.949.8293

blairimage.com

### PROJECT INFORMATION

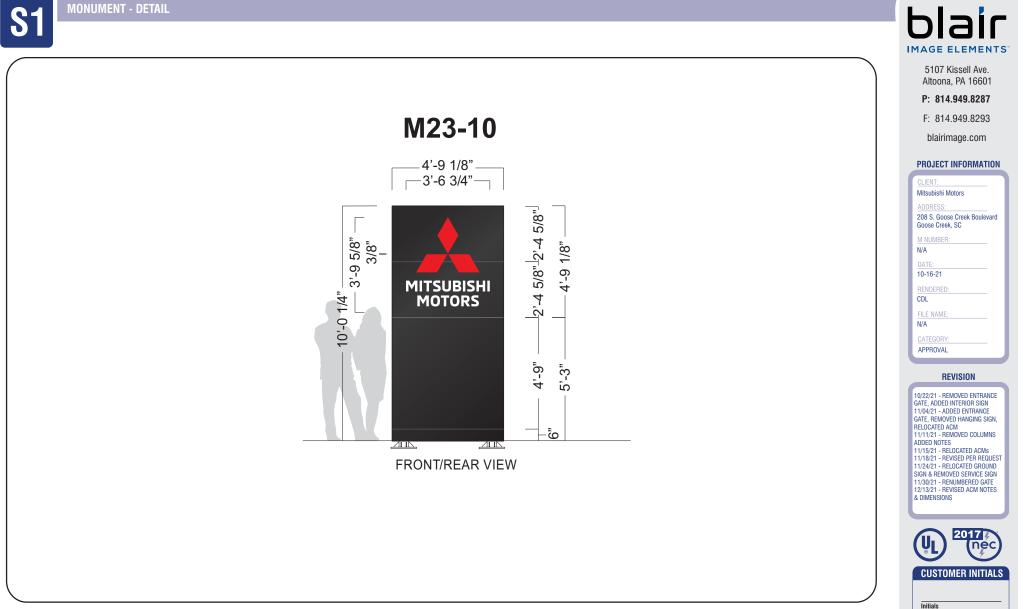
CLIENT:
Mitsubishi Motors
ADDRESS: 208 S. Goose Creek Boulevard Goose Creek, SC
M NUMBER: N/A
DATE: 10-16-21
RENDERED: CDL
FILE NAME: N/A
CATEGORY: APPROVAL



10,22/21 - REMOVED ENTRANCE GATE, ADDED INTERIOR SIGN 11/04/21 - ADDED ENTRANCE GATE, REMOVED HANGING SIGN, RELOCATED ACM 11/11/21 - REMOVED COLUMNS ADDED NOTES 11/15/21 - RELOCATED ACM 11/16/21 - RELOCATED ACM SIGN & REMOVED SERVICE SIGN 11/30/21 - RENUMBERED GATE 12/31/21 - RENUMBERED GATE 12/31/21 - REVISED ACM NOTES & DIMENSIONS







These drawings are not for construction. The information contained herein is intended to express design intent only. This original design is the sole property of Blair Companies. It cannot be reproduced, copied or exhibited, in whole or part, without first obtaining written consent from Blair Companies.

Page 5 of 15

# **CHANNEL LETTERS - PHOTO OVERLAY**





**EXISTING SIGNAGE** 



5107 Kissell Ave. Altoona, PA 16601

P: 814.949.8287

F: 814.949.8293

blairimage.com

#### **PROJECT INFORMATION**

CLIENT:
Mitsubishi Motors
ADDRESS: 208 S. Goose Creek Boulevard Goose Creek, SC
M NUMBER:
N/A
DATE: 10-16-21
RENDERED: CDL
FILE NAME: N/A
CATEGORY: APPROVAL



10/22/21 - REMOVED ENTRANCE GATE, ADDED INTERIOR SIGN 11/04/21 - ADDED ENTRANCE GATE, REMOVED HANGING SIGN, RELOCATED ACM 11/11/21 - REMOVED COLUMNS ADDED NOTES 11/15/21 - RELOCATED ACM 11/18/21 - REVISED PER REQUEST 11/24/21 - RELOCATED ACM SIGN & REMOVED SERVICE SIGN 11/30/21 - RENUMBERED GATE 12/13/21 - REVISED ACM NOTES & DIMENSIONS



SIDE ACM

FASCIA

BUILDING HEIGHT

VARIES

U)

# SIGN PROPORTIONS

в

LOGO FRONT

MITSUBISHI MOTORS D

DYNAMIC LINE

> 5107 Kissell Ave. Altoona, PA 16601

P: 814.949.8287

F: 814.949.8293

blairimage.com

#### **PROJECT INFORMATION**



REVISION 10/22/21 - REMOVED ENTRANCE GATE, ADDED INTERIOR SIGN 11/04/21 - ADDED ENTRANCE GATE, REMOVED HANGING SIGN, RELOCATED ACM 11/11/11 - REMOVED COLUMNS

ADDED NOTES 11/15/21 - RELOCATED ACMs 11/16/21 - REVISED PER REQUEST 11/24/21 - REVISED PER REQUEST SIGN & REMOVED SERVICE SIGN 11/30/21 - REVIMBERED GATE 12/13/21 - REVISED ACM NOTES & DIMENSIONS

SIGNAGE PROPORTIONS															
	DYNAMIC SLOPE AND FASCIA								SECONDARY SIGNAGE						
BUILDING HEIGHT FROM:	FASCIA HEIGHT 'A'	LOGO FRONT 'B'	MITSUBISHI MOTORS 'C'	DYNAMIC LINE 'D'	DEALER NAME 'E'	'F'	'G'	'H'	יכי	'K'	'U'	SERVICE 'M'	GENUINE PARTS 'N'	USED CARS 'P'	PRE-OWN 'R'

F

DEALER NAME

**Goose Creek** 

F

19-0" to 23'-6"       4'-0"       12'-0"       9 <sup>13</sup> / <sub>16</sub> 7'-0"       18'-8"       2'-4 <sup>13</sup> / <sub>16</sub> 7 <sup>13</sup> / <sub>16</sub> 1'-3"       4'-0"       7 <sup>3</sup> / <sub>16</sub> 1'-3"       9'-7"       14'-2"       11'-5"       14'-0"					i.											
	19'-0" to 23'-6"	4'-0"	12'-0"	9 <del>13</del> "	7'-0"	18'-8"	2'-4 13"	7 <u>13</u> "	1'-3"	4'-0"	7 <u>3</u> "	1'-3"	9'-7"	14'-2"	11'-5"	14'-0"

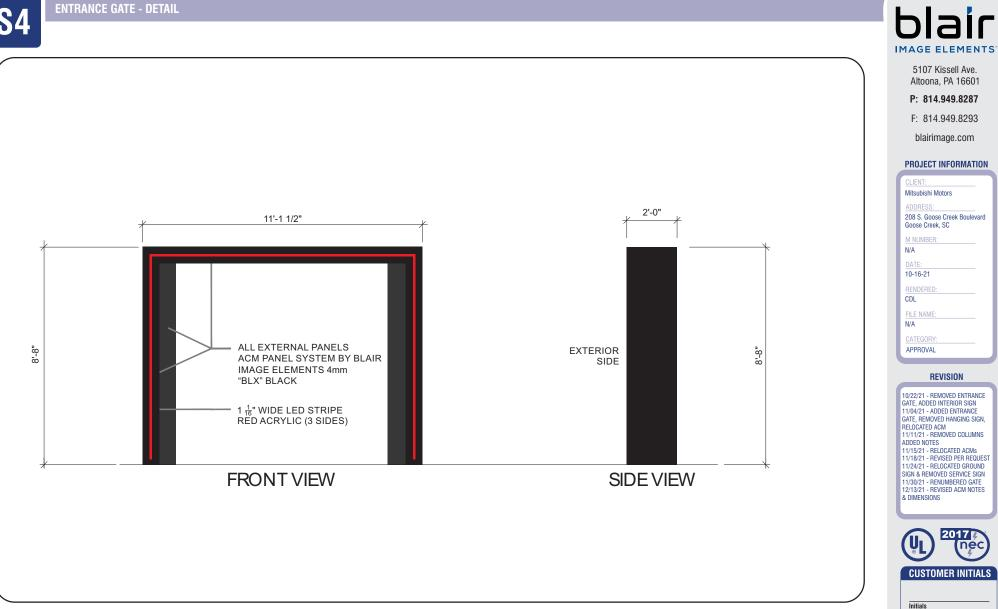
Primary electric by others (contractor req'd). Painting required by others.

This original design is the sole property of Blair Companies. It cannot be reproduced, copied or exhibited, in whole or part, without first obtaining written consent from Blair Companies.

VARIES

CUSTOMER INITIALS Initials Page 7 of 15



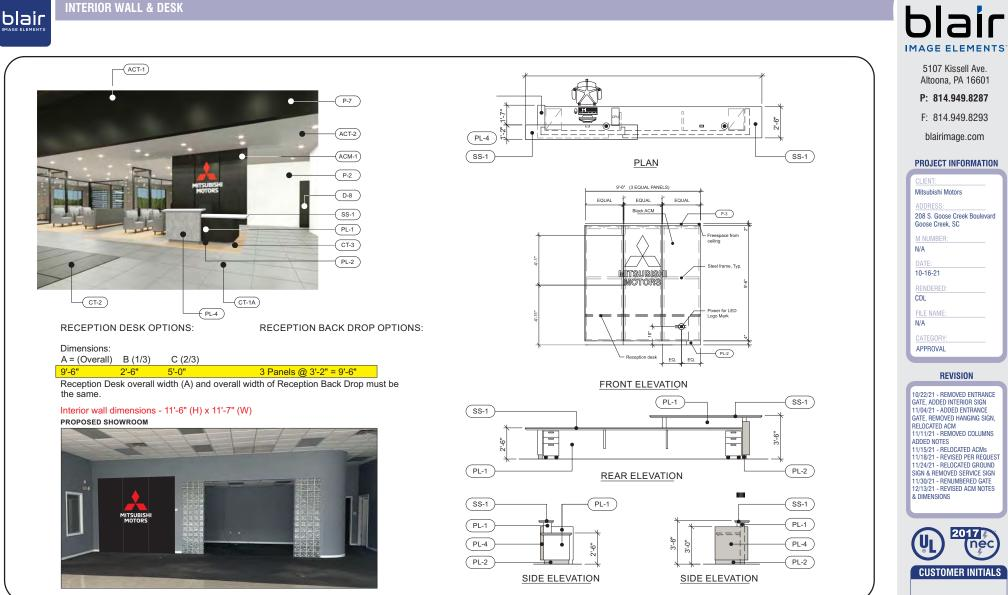


Page 8 of 15

These drawings are not for construction. The information contained herein is intended to express design intent only.



# **INTERIOR WALL & DESK**



ne

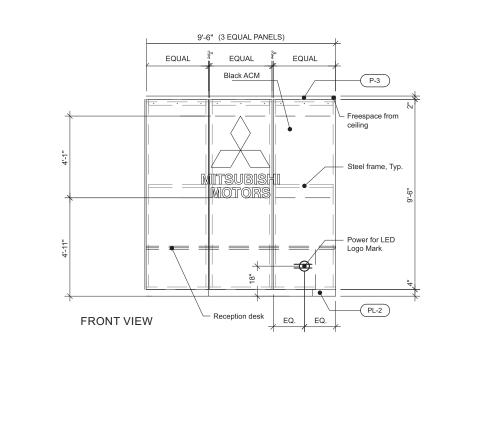
Initials

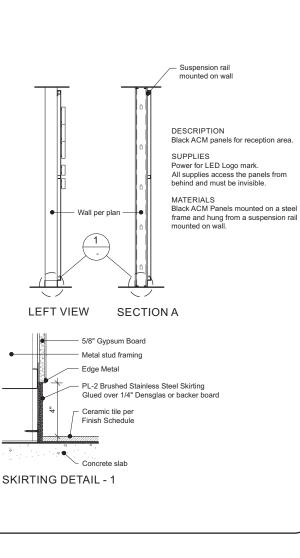
Page 9 of 15

These drawings are not for construction. The information contained herein is intended to express design intent only.



## **INTERIOR WALL & DESK - DETAIL**





# blai í r **IMAGE ELEMENTS**

5107 Kissell Ave. Altoona, PA 16601

P: 814.949.8287

F: 814.949.8293

blairimage.com

#### PROJECT INFORMATION

	CLIENT: Mitsubishi Motors
	ADDRESS: 208 S. Goose Creek Boulevard Goose Creek, SC
	M NUMBER: N/A
	DATE: 10-16-21
	RENDERED: CDL
	FILE NAME: N/A
	CATEGORY: APPROVAL
V	

### REVISION

10/22/21 - REMOVED ENTRANCE 10/22/21 - HEMOVED ENTRANCE GATE, ADDED INTERIOR SIGN 11/04/21 - ADDED ENTRANCE GATE, REMOVED HANGING SIGN, RELOCATED ACM 11/11/21 - REMOVED COLUMNS ADDED NOTES 11/15/21 - RELOCATED ACMs 11/18/21 - REVISED PER REQUEST 11/24/21 - RELOCATED GROUND SIGN & REMOVED SERVICE SIGN 11/30/21 - RENUMBERED GATE 12/13/21 - REVISED ACM NOTES & DIMENSIONS



These drawings are not for construction. The information contained herein is intended to express design intent only.



# 

5107 Kissell Ave. Altoona, PA 16601

## P: 814.949.8287

F: 814.949.8293

blairimage.com

#### **PROJECT INFORMATION**

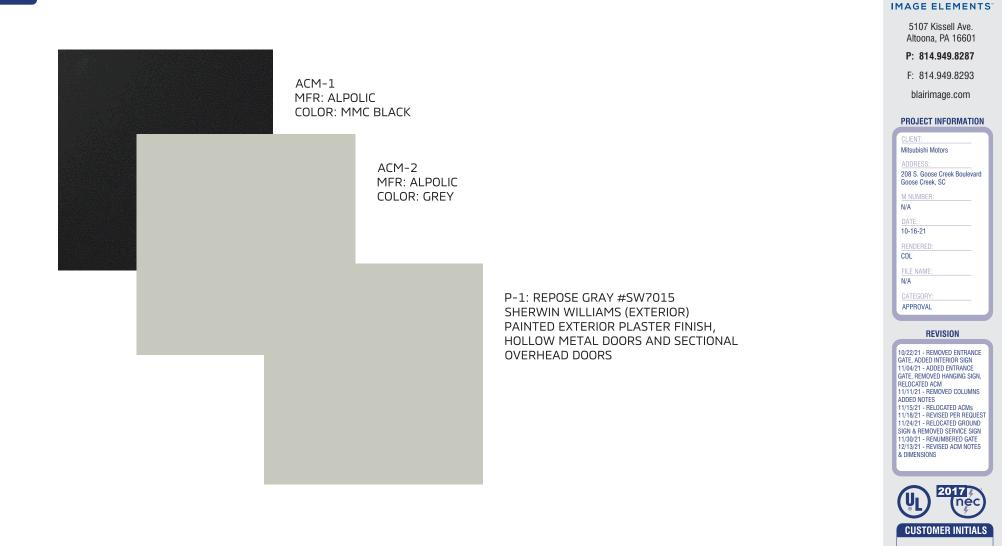
CLIENT: Mitsubishi Motors
ADDRESS: 208 S. Goose Creek Boulevard Goose Creek, SC
M NUMBER:
DATE: 10-16-21
RENDERED: CDL
FILE NAME: N/A
CATEGORY: APPROVAL

#### REVISION

10/22/21 - REMOVED ENTRANCE GATE, ADDED INTERIOR SIGN 11/04/21 - ADDED ENTRANCE GATE, REMOVED HANGING SIGN, RELOCATED ACM 11/11/21 - REMOVED COLUMNS ADDED NOTES 11/18/21 - RELOCATED ACMS 11/18/21 - RELOCATED ACMS 11/18/21 - RELOCATED GROUND SIGN & REMOVED SERVICE SIGN 11/30/21 - RENUMBERED GATE 12/13/21 - REVISED ACM NOTES & DIMENSIONS



	Initiation	1 Week	Varies	24 Hours	Varies	2 weeks	4-6 Weeks/Varies	6 weeks	2 Weeks	
Ground Sign Approx. 16 Weeks from Coordination Call (pending permit timeframe)	Signed DPF Received by Signage Company Deposit Received by Signage Company	Code Check Complete Ground Sign Proposal Options Sent to MMNA	Ground Sign Options Provided to Dealership Ground Sign Order Approved Approved Ground Sign Order Sent to Signage Company from MMNA	Ground Sign Coordination Call E- mail Sent to Dealer Contact	Coordination Call conducted to review sign placement, permitting timeline, available and required documents, plans, etc. as needed for permitting	(Timeline Begins) Site Survey conducted by local installer Stamped Engineering (if required) obtained Brand Book Put Together	Permit application submitted. Approval dependent on local municipal process Timeframe excludes variance process, if required.	Signs Manufactured	Sign Installation Complete	
	Initiation	3 Weeks	6 Weeks	Varies	2 weeks	Varies	2 Weeks	7 Weeks	4-6 Weeks	Varies
Full VI Approx. 15 weeks from building available to survey to install complete	Phase 2 Implementation Authorized	Initial On Site FBS Survey Dealer Approved Initial Survey/Sketch Up	MMNA/MMC Approves Pre- Application Package DVI Presentation Package Prepared Return Presentation Completed	75% Drawing Submittal by Dealer to Signage Company for Approval Final Construction Drawings To Signage Company	Proposal Updated/Finalized based on Final Construction Drawings	Full Contract with Deposit Received by Signage Company Coordination Call with Dealer, Architect and GC Dealership Sends Pictures Confirming Walls Survey Ready (as defined in coordination call)	(Timeline Begins) Laser Scan	Fascia product, Dynamic Slope and Entry Gate Site Specific Manufacture Design Complete All Product Manufactured Product Ships	Installation	Final Compliance Review Complete 2 Weeks from Confirming All Required DVI Works Complete and Brand Compliant Certification of Occupancy
	Initiation	3 Weeks	6 Weeks	Varies	2 weeks	Varies	2 Weeks	7 Weeks	2 Weeks	Varies
DVI 2.0 / Soft Approx. 11 weeks from building available to survey to install complete	Phase 2 Implementation Authorized	Initial On Site FBS Survey Dealer Approved Initial Survey/Sketch Up	MMNA/MMC Approves Pre- Application Package DVI Presentation Package Prepared Return Presentation Completed	75% Drawing Submittal by Dealer to Signage Company for Approval Final Construction Drawings To Signage Company	Proposal Updated/Finalized based on Final Construction Drawings	Full Contract with Deposit Received by Signage Company Coordination Call with Dealer, Architect and GC Dealership Sends Pictures Confirming Walls Survey Ready (as defined in coordination call)	(Timeline Begins) Laser Scan	Fascia product, Dynamic Slope and Entry Gate Site Specific Manufacture Design Complete All Product Manufactured Product Ships	Installation	Final Compliance Review Complete 2 Weeks from Confirming All Required DVI Works Complete and Brand Compliant Certification of Occupancy




blair

Initials

Page 12 of 15



#### **INTERIOR PAINT AND FINISHING GUIDELINES**



Ь

Initials


Page 13 of 15

a

IMAGE ELEMENTS



## INTERIOR FLOORING GUIDELINES



5107 Kissell Ave. Altoona, PA 16601

P: 814.949.8287

F: 814.949.8293

blairimage.com

#### PROJECT INFORMATION

CLIENT:	
Mitsubishi Motors	
ADDRESS: 208 S. Goose Creek Boulev Goose Creek, SC	ard
M NUMBER:	
N/A	
DATE:	
10-16-21	
RENDERED:	
CDL	
FILE NAME:	
CATEGORY: APPROVAL	

#### REVISION

10/22/21 - REMOVED ENTRANCE GATE, ADDED INTERIOR SIGN 11/04/21 - ADDED ENTRANCE GATE, REMOVED HANGING SIGN, RELOCATED ACM 11/11/21 - REMOVED COLLIMNS ADDED NOTES 11/15/21 - RELOCATED ACMIS 11/15/21 - RELOCATED ACMIS 11/15/21 - RELOCATED GROUND SIGN & REMOVED SERVICE SIGN 11/30/21 - RENUMBERED GATE 12/13/21 - REVISED ACM NOTES & DIMENSIONS



These drawings are not for construction. The information contained herein is intended to express design intent only.



PRE-PER	<b>/IT SIGN INF</b>	0		Property ID:	Rent A Center
A.) Project Name:				Date Completed:	8/16/21
B.) Street Address:	208 S Goose Creek	Blvd			
C.) Town / City / State / Zip:	Goose Creek, SC.				
D.) Contact for Permit/Zoning:	Mark Browder, Dire	ctor			
E.) Contact Telephone:	843-797-6220 ext 1	118			
F.) Jurisdiction: City/Town:	City of Goose Creel	k	Address:		
or, County of:			City, ST Zip:		
G.) Zoning Classification for pro	perty:	GC, General Corr	mercial		
H.) Is there a Master Sign Plan		YE NO		vailable? Yes No C	1 —
<ol> <li>Permit application fee if kno</li> </ol>		\$75 per permit		property owner's approval ne	eded?Yes □ No □
J.) Permit documents required (					
K.) Permitting Process time fra	ne:	1-2 months; archit	ectural review board revi	iews all signs	Yes No
L.) Is a permit required if only r	efacing?		Yes	3	
M.) Are temporary or "coming s	oon" banners allowed	1?		Yes	
N.) Are freestanding temporary	signs allowed? (ie. 4	' x 8' Coming Soon)	No		
O.) Do temporary signs require	permit?	Yes			
P.) Maximum size of Temporar	/ banners?			50	
Q.) How long can Temporary ba	inners be displayed?		31	0 Days	
					ATTACHED SIGN
<ol> <li>Formula for calculating wall (Max. Sq. Footage - Primar</li> </ol>		NTE aggregate al	lowance		
If sign area based on % of	wall, façade, etc.				
2.) Please define.		Building frontage			
3.) Method of Measurement:		Smallest rectangle	e enclosing the extreme li	mits of sign including mold/trin	n
4.) Sq Ft allowance for bldg sid	es / rear:	Not regulated, Not	t regulated		
5.) Are allowances Transferrab	le?	No			
6.) Total # Wall Signs allowed:		NTE aggregate al	lowance		
7.) May Signs be internally illur	ninated?	Yes 🗌 No 🛛	.ist any restrictions u	Inder Misc. notes.No flashing, blir	nking, or glare. Bare bulbs NTE 15 wat
8.) May Signs be replaced on a	"like-for-like" basis?	Yes 🗌 No 🛛	.ist any restrictions u	Inder Misc. notes.	Yes
9.) Maximum height from top o	f building sign to grou	ind:	NTE 18" above roofline,	must have clearance of 8'.	
10.) Special codes regarding Wa	all signs for this prope	erty: -	Aggregate allowance bas	ed on setback of building from	n ROW: 0'-99' building setbac
11.) Special codes regarding sto	refront building color			g frontage, NTE 200 SF or 2 ear building frontage, NTE 300	
12.) Window Graphics (SF allow permit required, etc.) NT				r 1' linear building frontage, N ITE lot aggregate, Yes, NTE lo	

signs):	· · · ·				
2.) # F/S Signs allowed: N	TE 1, NTE aggregate		Interna	al illumination allowed: No flashing, blink	ing, or glare.
3.) Height Maximum: 1	0 feet		Clearan	ce from grade to sign: No	
4.) Are there any color restri	ctions for the panel face?	None			
5.) Are there regulations for t	ranslucent or opaque faces?	No			
6.) Set-back of sign from rig	ht-of-way or property line:	10 feet			
				D	IRECTIONAL SIG
5.) Number Allowed: N	ot regulated		Maximum	n Square Footage:	
6.) Illumination Allowed? Y	es, No flashing/blinking			Maximum Height:Not regulated	
7.) Permit Required?:			Custo	om Logo Allowed: Yes	
					VARIAN
1. Variance Meeting Date:	TBD		2. Aj	pplication Deadline: TBD	
3. Time required to process:	2-3 months		4. E	stimated Variance Fees\$60	
5. Is an attorney or expeditor	required? TBD Yes	No 🗌			
6. Permit denial required to p	roceed? Not regulated Yes	No 🗌			
7. Probability of obtaining var	iance? 25				
8. Documents Required for v	ariance:		Other:	Site plan, Elevations, Sign Details	
Plot	plan 🗌				
Engineering	seal Authorization I	ltr. from landlord			
Building elevat	ions 🔲	UL number		Property ID numbe	
				ocal sign code after the completion date, nor for the revie	ew process, interpretations,
	alculations or fees of local authorities. Where requ	, ,			
w: 7/30/07			pyright, 20		All Rights Reserved
Freestanding sign notes:				ROW: 0'-99' building setback - 1 SF per 1 1.5 SF per 1' linear building frontage, NT	
Directional sign notes:	>400' building setback - 2 SF pe				
Permitting notes:					
Window Signs notes:				ROW: 0'-99' building setback - 1 SF per 1 .5 SF per 1' linear building frontage, NTE	
			g frontage		

blair IMAGE ELEMENTS

> 5107 Kissell Ave. Altoona, PA 16601

P: 814.949.8287

F: 814.949.8293

blairimage.com

#### PROJECT INFORMATION

CLIENT: Misubishi Motors ADDRESS: 208 S. Goose Creek Boulevard Goose Creek, SC M NUMBER: N/A DATE: 10-16-21 RENDERED: CDL FILE NAME: N/A CATEGORY:	
ADDRESS: 208 S. Goose Creek Boulevard Goose Creek, SC M NUMBER: N/A DATE: 10-16-21 RENDERED: CDL FILE NAME: N/A	
208 S. Goose Creek Boulevard Goose Creek, SC M NUMBER: N/A DATE: 10-16-21 RENDERED: CDL FILE NAME: N/A	Mitsudishi Motors
Goose Creek, SC <u>M NUMBER:</u> N/A DATE: 10-16-21 RENDERED: CDL FILE NAME: N/A	
N/A DATE: 10-16-21 RENDERED: CDL FILE NAME: N/A	
DATE: 10-16-21 RENDERED: CDL FILE NAME: N/A	M NUMBER:
10-16-21 RENDERED: CDL FILE NAME: N/A	N/A
RENDERED: CDL FILE NAME: N/A	DATE:
CDL FILE NAME: N/A	10-16-21
FILE NAME:	RENDERED:
N/A	CDL
	FILE NAME:
CATEGORY	N/A
UNILUUIII.	CATEGORY:
APPROVAL	APPROVAL

#### REVISION

10/22/21 - REMOVED ENTRANCE GATE, ADDED INTERIOR SIGN 11/04/21 - ADDED ENTRANCE GATE, REMOVED HANGING SIGN, RELOCATED ACM 11/11/21 - REMOVED COLUMNS 11/11/21 - REMOVED COLUMNS ADDED NOTES 11/15/21 - RELOCATED ACMS 11/18/21 - REVISED PER REQUEST 11/24/21 - RELOCATE DROUND SIGN & REMOVED SERVICE SIGN 11/30/21 - REVISED ACM NOTES & DIMENSIONS

CUSTOMER INITIALS
Initials
Page 15 of 15

